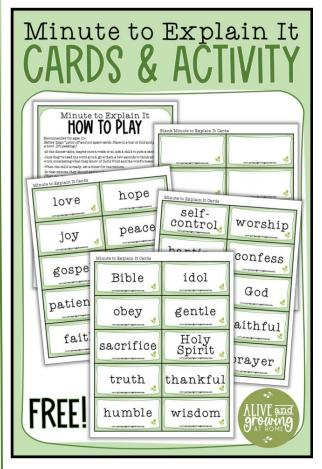
# Minute to Explain It CARDS & ACTIVITY



Giving the next generation time to express what they believe regarding the Bible and being a follower of Jesus is vital to their understanding and development.

This quick activity is an easy way to give learners time to practice giving a defense for the hope they have. (1 Peter 3:15-16).

#### TABLE OF CONTENTS:

- p. 2 How to Play
- p. 3 Color Cards
- p. 7 Color Blank Cards
- p. 9 More Resources for You
- p. 10 Blackline Cards
- p. 14 Blackline Blank Cards

Please share with others by sending them to my blog post:

https://aliveandgrowingathome.com/bible-card-game-minute-to-explain-it/

#### TERMS OF USE:

This printable resource was created for personal use only.

For example, you MAY use my blog resources to teach your own children or with a Bible study group/church group that you teach. You MAY NOT sell the PDF, recreate, giveaway, or store the PDF on any other site (including a blog, Facebook, 4Shared, Dropbox, Amazon Inspire, etc.). Thank you for your honesty!

# Minute to Explain It HOW TO PLAY

Recommended for ages 10+.

Before "play," print off and cut apart cards. Place in a box or fold and place in a bowl. {No peeking!}

- -At the dinner table, maybe once a week or so, ask a child to pick a card.
- -Once they've read the word aloud, give them a few seconds to think about the word, considering what they know of God's Word and the word's meaning.
- -When the child is ready, set a timer for one minute.
- -In that minute, they should explain the word. What does it mean to them? {They can create a definition and/or give examples of it.}
- -Afterwards, be sure to *encourage* the person. {Do *not* put the person down for what they left out or didn't know. This activity can be a learning experience for all involved.}

#### Other Ideas:

- -Start with the youngest child and ask them to share their definition first. After they are finished, allow the next oldest child a minute to add on to that definition. Do the same with the next oldest child until you get to the oldest. Mom and dad might each take a minute to add on/gently guide as well.
- -Use the Bible to find Scripture passages that speak about the word. {This is a GREAT time to use your <u>Bible text features</u>!}
- -Use before a lesson as you teach kids or youth at church. Ask kids to partner up and work on the word together. Afterwards, ask for volunteers to share their definitions or examples. You might even choose a word that goes along with your lesson. If you're teaching on joy, for example, use "joy" as the word to find out what your learners know and get them thinking about the topic.
- -For older learners: Pick two different words. Ask learners to find a partner. Show the first word. In the first minute, person one explains the first word to the other person. Show the second word. In the next minute, person two explains the second word to person one.



# Minute to Explain It COLOR CARDS



www.aliveandgrowingathome.com





worship

www.aliveandgrowingathome.com

baptize

www.aliveandgrowingathome.com

confess

www.aliveandgrowingathome.com

repent

www.aliveandgrowingathome.com

God

www.aliveandgrowingathome.com

forgive

www.aliveandgrowingathome.com

faithful

www.aliveandgrowingathome.com

content

www.aliveandgrowingathome.com

prayer





#### idol

www.aliveandgrowingathome.com



## obey

www.aliveandgrowingathome.com



www.aliveandgrowingathome.com



## sacrifice

www.aliveandgrowingathome.com



www.aliveandgrowingathome.com



#### truth

www.aliveandgrowingathome.com



thankful


www.aliveandgrowingathome.com


#### humble

www.aliveandgrowingathome.com

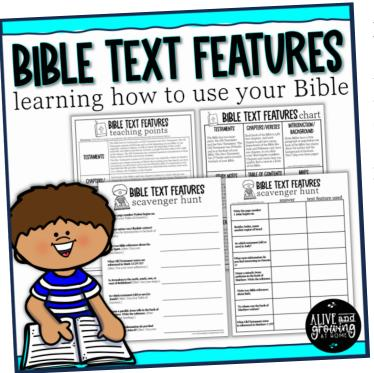
wisdom







## MORE RESOURCES FOR YOU:



As believers, it's our job to pass the truths found in God's Word on to the next generation. But how can they know if for themselves if they don't know how to use their Bible? This Bible Text Features Pack has charts and games to help your kids or learners understand HOW TO USE the study tools found in their Bible.

< Find it my shop

Do you ever get confused at how the Bible all fits together?
This Bible Activity Pages Bundle can help you and your learners gain a clearer understanding of this amazing story. The Bible truly is one amazing Story of God's redemption through His

One and Only Son, Jesus Christ!

Find it my shop >





# Minute to Explain It BLACKLINE CARDS





www.aliveandgrowingathome.com

#### hope

www.aliveandgrowingathome.com



### joy

www.aliveandgrowingathome.com



www.aliveandgrowingathome.com



#### gospel

www.aliveandgrowingathome.com

#### Jesus

www.aliveandgrowingathome.com



#### patience

www.aliveandgrowingathome.com

#### sin

www.aliveandgrowingathome.com



#### faith

www.aliveandgrowingathome.com





## selfcontrol

worship

www.aliveandgrowingathome.com

## baptize

www.aliveandgrowingathome.com

www.aliveandgrowingathome.com

#### confess

www.aliveandgrowingathome.com

### repent

www.aliveandgrowingathome.com

#### God

www.aliveandgrowingathome.com

### forgive

www.aliveandgrowingathome.com

#### faithful

www.aliveandgrowingathome.com

#### content

www.aliveandgrowingathome.com

#### prayer

Bible

www.aliveandgrowingathome.com

idol

www.aliveandgrowingathome.com



obey

www.aliveandgrowingathome.com



www.aliveandgrowingathome.com



sacrifice

www.aliveandgrowingathome.com



www.aliveandgrowingathome.com

truth

www.aliveandgrowingathome.com





www.aliveandgrowingathome.com

humble

www.aliveandgrowingathome.com

wisdom







## Hi! I'm Becky. LET'S CONNECT!

















## GRAPHICS & FONTS BY:







Christian Standard Bible®, Copyright © 2017 by Holman Bible Publishers. Used by permission. Christian Standard Bible® and CSB® are federally registered trademarks of Holman Bible Publishers.